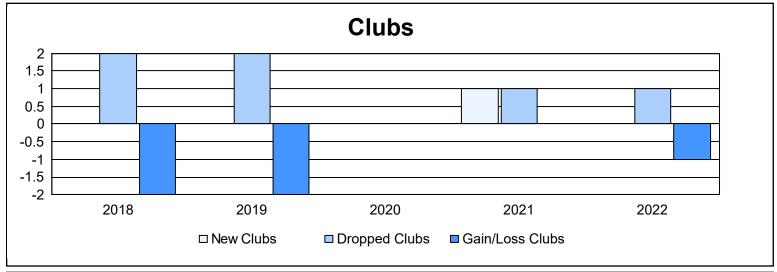
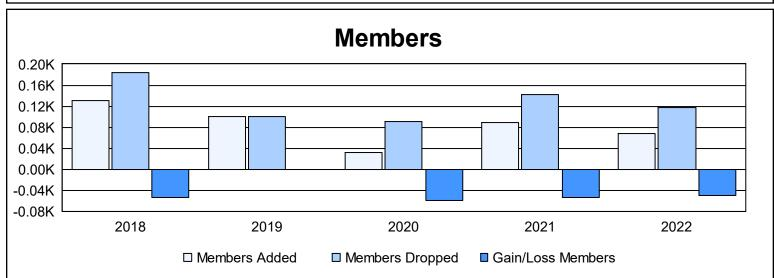
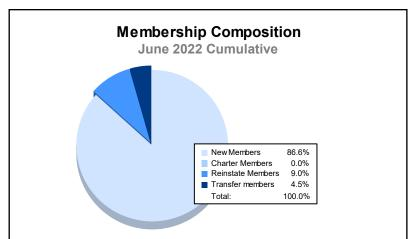
District 14 L

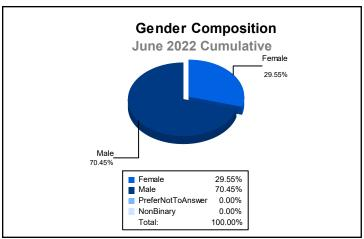
As of June 2022 Cumulative

Year	New Clubs	Dropped Clubs	Gain/ Loss Clubs	New Members	Charter Members	Reinstate Members	Transfer Members	Total Member Added	Total Members Dropped	Gain/ Loss Members
2017-2018	0	2	-2	112	1	5	12	130	184	-54
2018-2019	0	2	-2	95	0	2	4	101	101	0
2019-2020	0	0	0	29	0	1	2	32	91	-59
2020-2021	1	1	0	63	19	2	4	88	142	-54
2021-2022	0	1	-1	58	0	6	3	67	117	-50
Average	0	1	-1	71	4	3	5	84	127	-43









MBR0065 Page 2 of 2 6/8/2023 7:56:46AM